
### RALPH & VANELLOPE \*

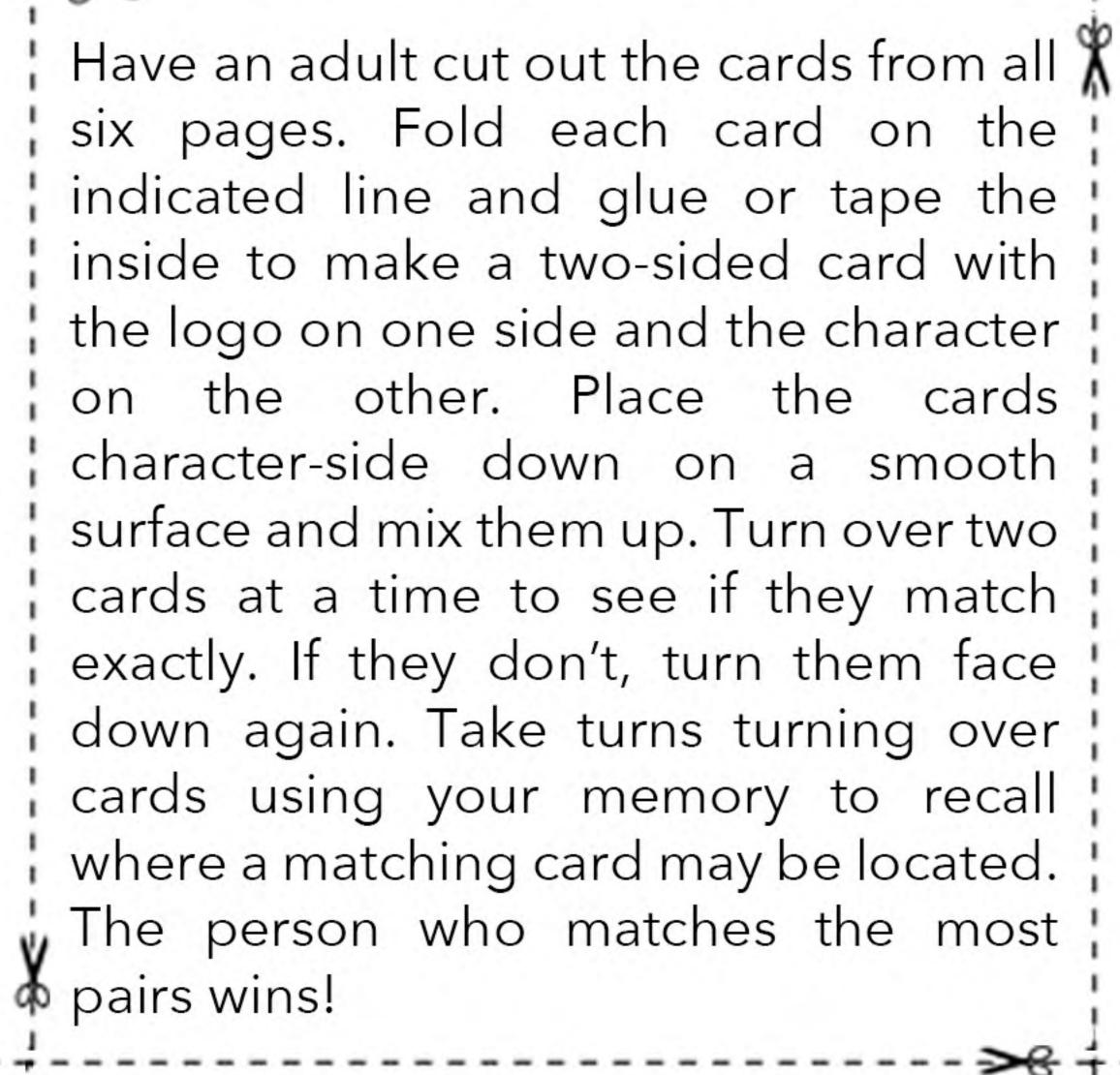





RALPH & VANELLOPE \*

## RALPHIS MEMORY CARD GAME


















**©DISNEY** 

### RALPH & VANELLOPE \*







## RALPH'S MEMORY CARD GAME






Have an adult cut out the cards from all x six pages. Fold each card on the indicated line and glue or tape the inside to make a two-sided card with the logo on one side and the character on the other. Place the cards character-side down on a smooth surface and mix them up. Turn over two cards at a time to see if they match exactly. If they don't, turn them face down again. Take turns turning over cards using your memory to recall where a matching card may be located. The person who matches the most pairs wins!




















## RALPH'S MEMORY CARD GAME



Have an adult cut out the cards from all six pages. Fold each card on the indicated line and glue or tape the inside to make a two-sided card with the logo on one side and the character on the other. Place the cards character-side down on a smooth surface and mix them up. Turn over two cards at a time to see if they match exactly. If they don't, turn them face down again. Take turns turning over cards using your memory to recall where a matching card may be located. The person who matches the most pairs wins!






**©DISNEY** 

KNOWSMORE





KNOWSMORE









## RALPH'S MEMORY CARD GAME




Have an adult cut out the cards from all six pages. Fold each card on the indicated line and glue or tape the inside to make a two-sided card with the logo on one side and the character on the other. Place the cards character-side down on a smooth surface and mix them up. Turn over two cards at a time to see if they match exactly. If they don't, turn them face down again. Take turns turning over cards using your memory to recall where a matching card may be located. The person who matches the most pairs wins!






**©DISNEY** 













# RALPH'S MEMORY CARD GAME




Have an adult cut out the cards from all six pages. Fold each card on the indicated line and glue or tape the inside to make a two-sided card with the logo on one side and the character on the other. Place the cards character-side down on a smooth surface and mix them up. Turn over two cards at a time to see if they match exactly. If they don't, turn them face down again. Take turns turning over cards using your memory to recall where a matching card may be located. The person who matches the most pairs wins!












### RALPH







### IS VON



Have an adult cut out the cards from all 🕻 six pages. Fold each card on the indicated line and glue or tape the inside to make a two-sided card with ! the logo on one side and the character on the other. Place the cards! character-side down on a smooth! surface and mix them up. Turn over two ! cards at a time to see if they match ! exactly. If they don't, turn them face ! down again. Take turns turning over ! cards using your memory to recall ! where a matching card may be located. The person who matches the most ! pairs wins!

### RALPH



## RALPHIS MEMORY CARD GAME





### VANELLOPE



